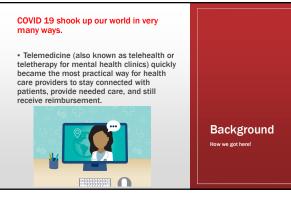


1

Financial disclosure

I Valerie Manso am President of Manso Management Resources, Inc. A consulting company specializing in business and people development in the ophthalmic industry. I currently have an ongoing contracts with PECAA, as Director of Staff Education



COVID 19 shook up our world in very many ways.

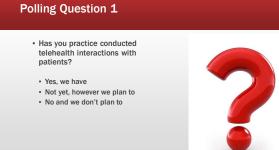
Once past the technical, system and billing issues, most patients and providers found the interactions productive and even preferable for many types of visits.

- Now we are asking, is this a stop-gap solution?
- Will this become more mainstream long-term?
 Will patients respond positively to a virtual visit?
 Can our office and staff make this a productive, efficient component of the workflow and care delivery systems?
- The answers to these questions are yes, yes, and yes!



Background How we got here!







5

Objectives

- By the end of this session the participants should
- 1. Comprehend the patient and business benefits of telehealth.
- 2. Be aware of the changes from Health and Human Services to enable widespread use of telemedicine.
- 3. Understand the patient motivations as they embrace telemedicine



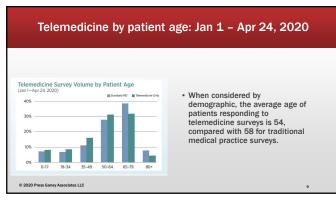
How is telemedicine being used?

- Telehealth is often referred to or referenced as telemedicine (clinical services), but also includes a wider variety of healthcare services, including those provided by professionals other than physicians, such as nurses, technicians and pharmacists.
- It may include clinical care services, education for both patients and providers, and public health or healthcare administrative services.
- Telehealth can be used as a tool to monitor, diagnose, treat, and counsel patients in circumstances where in-person care is not feasible, or when telehealth is more convenient or economical.

telemedicine








Patient satisfaction with Telemedicine

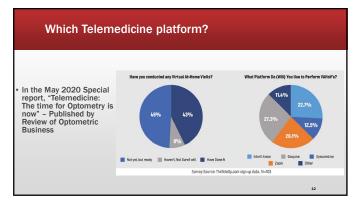
- Analyses of more than 30,000 early consumer responses to telemedicine surveys received through the end of April paint a favorable picture for patient experience with virtual visits. Based on the data, patients are overwhelmingly positive about their virtual interactions with their care providers, even when technical issues posed challenges, as indicated by the lower scores for technologyrelated Items
- These data highlight opportunities for enhancing the physician-patient connection by addressing technical barriers that impede consistent and reliable communication

© 2020 Press Ganey Associates LLC

AII MD People Likelihood of recommending care provider (CP) CP concerns for questions/worries CP efforts to include in decisions CP explanations of prob/condition . CP discuss treatments Staff worked together to care for you Process Likelihood of recommending Ease of talking with CP over video . Ease of scheduling appointments . Ease of contacting Audio connect during visit -----. Video connect during visit 70% 80% Average Top-Box Scores 90% 10

10







Polling Question 2 Have you personally had a telehealth interaction with your physician? Yes, I have Not yet, however I plan to No and I don't plan to





14

1135 Waivers - open the door to telehealth

- Department of Health and Human Services issued emergency 1135 waivers
- Effective March 6, 2020
- Legislation provides \$11.5 Billion in emergency monies
- Optometry included
- Many restrictions waived (removed)
 Does not require provider to be licensed in the State or location of the patient
- · Allows for patients to be seen remotely
- At a minimum, these waivers will continue until December 2024

Services you may provide

Service	Code(s)	Communication Method(s)	Live Patient Interaction Required?	New Patients Allowed?	Patient Must Initiate?	Informed Consent Required?
Remote Image / Video Evaluation	G2010	clinician response via wide range of options	no	yes	yes	yes
Virtual Check-In	G2012	telephone, interactive audio & video system	yes	yes	yes	yes
E-Visit	99421-99423	patient portal, se- cure e-mail	no	yes	yes	yes
Telephone Services	99441-99443	telephone	yes	yes	yes	yes
Telemedicine Visit	99201-99205 99212-99215	interactive audio & video system	yes	yes	no	no

16



17



ess - Special Report, May 2

Virtual Check-in - synchronous

Code 2012

- Description: Brief, live communication technology-based service, e.g., virtual check-in, by a physician or other qualified health care professional who can report evaluation and management services, provided to an established patient, not originating from a related E/M service provided within the previous 17 days nor leading to an E/M service or procedure within the next 24 hours or soonest available appointment; 5-10 minutes of medical discussion.
- Approximate reimbursement \$15

E-Visit

• Codes 99421, 99422, 99423

- Descriptions:
 - 99421: Online digital evaluation and management service, for established patient, for up to seven days, cumulative time 5-10 minutes
 - time 5-10 minutes 99422: Online digital evaluation and management service, for established patient, for up to seven days, cumulative time 11-21 minutes 99423: Online digital evaluation and management service, for established patient, for up to seven days, cumulative time 21 or more minutes
- Approximate reimbursements: 99421 \$15 99422 \$30
- . 99423 \$50
- tric Bu ss – Special Re

19



99441: Telephone evaluation and management service, for established patient by physician, time 5-10 minutes

199442: Telephone evaluation and management service, for established patient by physician, time 11-20 minutes 99443: Telephone evaluation and management service, for established patient by physician, time 21-30 minutes

20

- Approximate reimbursements:
- 99441 \$15
- 99442 \$3099443 \$40

20

Telemedicine Visits

- Codes 99201-99205, 99212-99215

Approximate reimbursements:

Source: Review of Optometric Business - Special Report, May 2020

New Patients		Established Patients	
Code	Reimbursement	Code	Reimbursement
99201	\$47		
99202	\$77	99212	\$46
99203	\$109	99213	\$76
99204	\$167	99214	\$110
99205	\$211	99215	\$148



Codes, modifiers and more

Modifiers

- 95 = Synchronous telemedicine communication
- GT = Synchronous telemedicine communication. Less limitation Vs 95
- GQ = Asynchronous telemedicine
- Medicare POS = 02
- VSP POS = 11
- Sources

https://www.medicare.gov/coverage/telehealth

Review of Optometric Business – Special report, May 2020

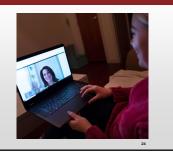
22



23

Four essentials for effectiveness

- 1. Authenticity
- 2. Agenda setting
- 3. Empathy
- 4. Closing checklist



Authenticity

• Typically, we have the benefit of physical connection. The power of this connection conveys comfort and caring. Incorporating language about thoroughness, understanding and caring will help to bridge the physical gap.

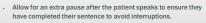
Be more conscious of the warmth of opening and closing greetings. Starting with a smile goes a long way.

Source: Press Ganey: Chrissy Daniels, Chief Experience Officer

25

Authenticity

. At the beginning of the appointment, confirm that the patient can hear and see you clearly.



Explain when you must look away from the patient to reference the EHR or other documents

Source: Press Ganey: Chrissy Daniels, Chief Experience Officer

26

Agenda setting

• Understanding the patient's priorities and questions up front is an absolute must. Many physicians already embed agenda setting into their daily practice. The challenge here is that your patients may be less "ready" than they have been in the past. Make sure to take an extra few seconds to allow them to think about it.

- extra few seconds to allow them to think about it.
 Many practices use technicians in a pre-visit meeting to gather patient history and chief complaints.
 Identify priorities. "I see that you're here to discuss your headaches, seasonal allergies and the resultant eye irritation. Before we begin, are there any other issues you were hoping to discuss today?"
 Ask twice. After the patient identifies their concerns, ask "Is there anything else?" and wait for the answer. Keep asking until they confirm that they have nothing else.
 Seure: Press Game; Chikay Daniek, Chief Experience Officer



AUTHENTICITY

AUTHENTICITY

Agenda setting

Press Ganey: Chrissy Daniels, Chief Experience Officer

- Negotiate if needed. "That's a lot to cover in our time today. We may not have enough time to tackle them all today. I do think it's important to discuss your headaches and eye irritation today since it sounds like potentially the most pressing concerns. We'll cover as much as we can in this visit, and we can save anything noncritical for the next visit."
- Restate the agenda. "So today we'll discuss your headaches and allergies, and we will save the discussion about extended wear contact lenses for the next visit."



28





Tips to connect and display empathy

Here are 9 tips compiled from Medscape and Orbit Health for how to do, as telehealth provider American Well likes to call it, "Web-side manner."

- Introduce yourself. Tell your patient a little about yourself and what to expect during the appointment. If you don't start off this way, the whole appointment will feel distant. On the flip side, don't end the appointment abruptly and turn off the camera. Make sure to leave time for questions and answers at the end of the session.
- Display empathy. This can mean showing compassion, helping calm fears, and providing hope when serious medical conditions arise.
- 3. Maintain eye contact. This is different via technology than in-person. On video you will need to look into the camera on your computer, and not at the patient's image on cooking at the image can come across as you looking down and not visually connecting with your patient.

31

ey Edelson blog for PCC

Tips to connect and display empathy

- Be aware of your surroundings. Make sure the room you are in is not cluttered, and that the lighting quality is good so that you can be clearly seen.
- **5.Communicate clearly.** Explain what you are doing. If you are going to look away to read the chart, tell your patient what you are doing so they don't interpret your behavior as not paying attention to them.
- **6.Be comfortable with the technology you are using**. This will make you look competent and prepared, as well as positioning you to be able to help the patient at the other end with their technology if need be

32

32

urce: Courtney Edelson blog for PCC

Pay attention to your body language. Make sure what you are saying with your body aligns with what you are saying with your body aligns with what you are saying with your body aligns with what you are saying with your on communication becomes more of a focal point on camera. Try to come arcryss as relaxed and comfortable. Be kind and warm. Be aware of your expressions. On camera a thindrive a same and your posture. Slumping conveys disinterest, leaning in too close to the camera can look intimidating, and leaning back too far can mimic disinterest. Avoid side conversations or taking any phone calls. Limit anything that will distract your patient. Don't interrupt. Remember that a video delay could cause you and your patient to unintentionally talk over each other. Practice active listening. Repeat back what your patient said so that they feel understood and validated.

Polling Question 3

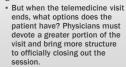
- What is your perception of the telehealth interactions you have experienced?
- Highly satisfiedThey were ok
- Not satisfied



34

Closing checklist

 Think about how many times a patient remembers a question or request after they have left the exam room. In the clinic, the technician or optician can quickly get answers.





Closing checklist



Ideally, the after-visit summary is still the communication tool of choice, but this is generated after the telemodicine visit has ended. There is no longer the paper copy to reference. Therefore, the verbally communicated list should cover the following.

Summarize the plan.

- Reinforce any care provider actions, such as calling in a prescription, etc.
- Reinforce any actions that the patient will take, such as complying with medication schedule, applying compresses, etc.
- Review questions and answers.
 Provide guidance on what to watch for should a problem worsen.
- Offer instructions for follow-up questions or concerns.
 36

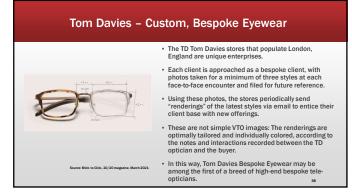
Ideas for Tele-Opticianry

 As the process of selecting glasses is no longer being limited by retail store hours, it shifts to the comfort of the buyer's home.

- In this relaxed environment, friends and family are nearby for real time consultation—avoiding the sidetrack created when opinions on eyewear selfies go unanswered, or worse—given a quick thumbs down.
- Place your frame catalogue online. Have the patient select 4-6 frames prior to their exam.
 Send the frames and the patient returns the frames at the time of their exam



37



38

Tele-measuring

 Especially in a try-on environment at home, getting proper basic measurements wouldn't be difficult. After all, you're sending them frames of known size and therefore scale, so interpolating frame-based measurements such as pupil height and pupillary distance from pics should be a breeze.
 Frame wrap angle is also easy, since you know the frame's info before when you begin to order.

Pantoscopic tilt could be determined using an overlay applied to screen shots of the patient's profile while wearing the selected frames.
 You could always revert to default values for position of wear, which are averages derived from large data sets.

An optical tele-landscape like this only requires an open mind to entertain it. And there's no doubt your
customer will trust the new way if you do.



Remote refractions

Kelley's Optical and Boutique

- Huntsville, Alabama
- Opened during the pandemic
- Optical and gift shop
- Provides remote refractions

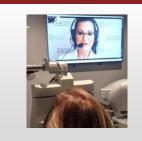


40




41

Remote refractions



- Refraction
- Retinal Exam
- Visual fields
- Glaucoma and Cataract evaluations
- Remote Slit Lamp
- Contact Lens evaluations
 Doctor consultations



43

<text><list-item><list-item><list-item>

44

Remote Comprehensive Exams

- For Kirk Lauterback, ABOC, COO of Shopko Optical, offering patients telemedicine services started before the COVID-19 pandemic. He explained that his business wanted to reach as many patients as possible, and by using DigitalOptometrics, they've been able to implement these technologies in nearly two dozen Shopko locations.
- *At Shopko Optical, our priority is for patients to see an inperson doctor for comprehensive eye exams. However, in order to meet the needs of our patients wanting an additional level of convenience, we looked at multiple tele-optometric solutions." Lauterback said. We found that DigitalOptometrics offered a patient experience that was consistent with our philosophy.
- We added tele-optometry to our first center in the fall of 2019 and since then have added the service to 20 additional centers. This system provides great technology along with caring refractionists and optometrists. The serving and support by the DigitalOptometrics team has been outstanding as well."



Remote Comprehensive Exams

- Tamara Hill-Bennett, OD, of Logic Eye Care Inc. in Philadelphia also started using telemedicine at the start of COVID-19 for her mobile optometric practice. She explained that EyecareLive answered her most important question: How can we effectively take care of the population we serve? After "a webinar about EyecareLive, I knew it was the right fit," she said. "As soon as I heard the ability to have patients do in-home eye exams, I didn't need to hear anything else.
- Being a mobile eye care service, we had used other technologies before, but EyecareLive came to us at the perfect time during the pandemic. I needed to see how I could offer my patients a safe, effective way of administering an eye exam. We're still bringing the eye doctor's office to the home; this is just another way to do that.





46

Conclusion

The great news is that telemedicine improves with practice, for physicians and patients.

- Despite the challenges outlined here, telemedicine has amazing benefits for both: eliminating no-shows, late arrivals, and transportation and weather problems; keeping frail patients in the comfort of their homes.
- The benefits of telemedicine will continue to grow as it becomes a critical tool for care delivery.

The opportunities for new business models
 abound!



47

47

Polling Question 4 · Has your perception of telehealth changed because of this session? Yes, definitely Yes, somewhat • No Not sure

