# The Good, The Bad and The Orals for Optometry COPE# 58953-OP

Walter O. Whitley, OD, MBA, FAAO
Director of Optometric Services
Virginia Eye Consultants
Regional Medical Director - Mid-Atlantic
Eyecare Partners, LLC

Disclosures - Walter O. Whitley, OD, MBA, FAAO has received consulting fees, honorarium or research funding from:

- Alcon: Advisory Board, Consultant, Speaker
- Allergan: Advisory Board, Consultant, Speaker
- Apellis: Consultant
- Bausch and Lomb: Advisory Board, Speaker
- Bruder: Advisory Board
- CollaborativeEye Co-Chief Medical Editor
- Dry Eye Coach Co-Medical Editor
- · Eyenovia: Consultant
- Heru: Consultant, Research
- · Iveric: Consultant

- Mediprint Pharma: Consultant
- Oyster Point: Advisory Board, Speaker
- · Regener-Eyes: Consultant
- Science Based Health: Advisory Board
- Sun Pharmaceuticals: Advisory Board
- Tarsus Pharmaceuticals: Advisory Board
- Thea Pharmaceuticals: ConsultantVisus Pharmaceuticals: Advisory Board

1

2

# Which Orals Do you Commonly Prescribe?

Optometric Legislation

MSO Massachusetts Society of Optometrists

American Optometric Association

Colorado Optometric Association

VIRGINIA OPTOMETRIC ASSOCIATION

Colorado's Doctors of Optometry

WIRGINIA OPTOMETRIC ASSOCIATION

THE VOICE OF VIRGINIA OPTOMETRISTS

3

4

6

### **Prescribing Considerations**

- Indications
- Brand vs. generics
- Does the insurance cover prescriptions?
- Costs of medications
- Compliance






### Patient Assistance Programs

- Alcon (800)222-8103
- Allergan (800)433-8871
- B&L (800)323-0000
- Merck (800)727-5400
- www.rxhope.com
- · www.RxOutreach.org
- · www.NeedyMeds.org
- www.pparx.org
- www.goodrx.com

Cooff in manifestary analysis product due to the proof prescriptional Course prescriptio

5





8



### **Prescription Considerations**

- · Review medical history
  - Renal function
  - Liver function
- Review current medications
- Side effect vs. true allergies
- Pregnant or nursing
- Rx for children

10

### Prescribing for Women

- Certain medications are OK in pregnancy
- · Breast feeding

9

 Consult OB-GYN if necessary

### Updates on FDA Labeling

- Effective June 30, 2015
- Pregnancy and Lactation Labeling Final Rule (PLLR)



- Information in the Pregnancy & Lactation Sub-sections will include:
  - Risk / Clinical Considerations / Data
- Females and Males of Reproductive Potential

ttp://www.fda.gov/Drugs/DevelopmentApprovalProcess/DevelopmentResources/Labeling/ucm093307.htm

11

### So What Can Be Used During Pregnancy?

- Antibiotics
  - Amoxicillin
  - Amoxicillin/clavulanate
  - Azithromycin
  - Erythromycin
- Antivirals
  - Acyclovir
  - Valacyclovir
- Anti-inflammatory

  - Prednisone
- Vicodin

Analgesics

 Allergy • Diphenhydramine

Acetaminophen

Ibuprofen

• Tylenol #3

Loratadine

### What About Topical Medications During Pregnancy?

- Category B
  - Antibiotics tobramycin
  - Allergy alcaftadine
  - Glaucoma brimonidine
- · Category C
  - Allergy olopatadine
  - Anti-inflammatory steroids, cyclosporine
  - Anti-viral ganciclovir, trifluridine

13 14

### Prescribing Considerations for Kids

- 1. Know the age
- 2. Know the weight
- 3. Look up the dosage
  - mg/kg/day
- 4. Be good at math
  - Or call the pharmacist
- 5. Avoid
  - Tetracyclines
  - Fluoroquinolones

### Math is Fun!

- Augmentin 20-40 mg/kg/day po in 3 doses
- Convert pounds to kg
   50 lbs / 2.2 lbs = 23kg
- Multiply kg by dosage to get DAILY dose mg
  - 23kg \* 20 mg/kg = 460 mg
- Daily dose divided by number of doses per day
  460 mg / 3 = 150 mg po tid

15 16

### Prescribing for Children

- Clarks rule
  - Adult Dose X (Weight ÷ 150) = Child's Dose
- Example
  - 9 year old girl 50 lbs
  - 500mg X (50 ÷ 150) = Child's Dose
  - 500mg X .33 = 165mg
  - Child's Dose = 165mg
  - Rx: 175 mg po tid

Clinical References/Apps

**Epocrates** GoodRx Eye Handbook

### Case #1

- 42 year old, AA, female presents with swelling OS
- Started 3 days prior
- Hx of allergies and sinus problems but this episode different than normal symptoms
  - Redness, tenderness, and warmth of LLL
- VAsc OD 20/20 OS 20/30
- All entrance tests normal

### What is Our Likely Diagnosis?

- 1) Chalazion
- 2) Hordeolum
- 3) Dacryocystitis
- 4) Preseptal cellulitis
- 5) Does it really matter???

19

20

# Which Antibiotic Would You Choose?

- 1) Keflex 500 mg BID po X 10 days
- 2) Z-Pak UD po
- 3) Augmentin 500 mg TID po X 7 days
- 4) Avelox 400 mg QD po x 10 days
- 5) Does it really matter???

### Augmentin (amoxicillin / clavulanate)

- Penicillinase-resistant penicillin
- Disrupts the synthesis of peptidoglycan in bacterial cell walls
- Bactericidal
- $\bullet$  500 mg TID or 875 mg, 1000mg BID for one week
- Can be used in kids and pregnancy category B
- Side Effects/Contraindications:
  - Cannot be taken if penicillin allergy
  - GI upset
  - · Liver injury

21

22

### Diflucan (fluconazole)

- Effective against candidiasis, cryptococcal meningitis
- Interferes with fungal cytochrome P450 activity (lanosterol14- $\alpha$ -demethylase) decreasing ergosterol synthesis
- Pregnancy Category C
- 150 mg as a single oral dose
- Side effect
  - Headache

### Eyelid / Conjunctival Cultures

- Eyelid
  - Moisten swab, rub along the lid margins
- Conjunctiva
  - Inferior palpebral conjuntiva
- · Inoculate solid media plates
- Culture
  - Calcium alginate swab
  - Cotton-tipped applicator
  - Transport medium

23

### **Example of Culture Report**

- Hold for:
  - Bacteria 1 week
  - Viral 2 weeks
  - Fungal 1 month
- Test for all sensitivities



Treatments for MRSA

- 100% to vancomycin<sup>1</sup>
- 97.7% to sulfisoxazole1
- 95% to Polytrim<sup>2</sup>
- 93.2% were sensitive to tetracycline1
- 63.6% were sensitive to bacitracin<sup>1</sup>
- 14.8% of MRSA isolates were sensitive to ciprofloxacin and erythromycin<sup>1</sup>
- Besifloxacin has been reported to be effective

. Freidlin J, Acharya N, Lietman TM, et al. Spectrum of eye disease caused by methicillin-resistant staphylococcus aureus. Am J Ophthalmol. 2007 Aug;144(2):313-5
. Asbell PA Colby KA Deng S, et al. Ocular TRUST: nationwide antimicrobial susceptibility patterns in ocular isolates. Am J Ophthalmol. 2008 Jun;145(6):951-58.

25

26

# Bactrim /Septra (Trimethoprim/sulfamethoxazole)

- Trimethoprim: Inhibits dihydrofolate reductase, thereby blocking production of tetrahydrofolic acid from dihydrofolic acid
- Sulfamethoxazole: Inhibits bacterial synthesis of dihydrofolic acid by competing with para-aminobenzoic acid
- 80mg/400mg or 160mg/800mg
- Pregnancy Category C
- Effective against MRSA
- Side Effects
  - Nausea, vomiting, loss of appetite
     Mild itabing or rock
  - Mild itching or rash
  - Neurological abnormalities / hyperkalemia / renal complications
  - Steven Johnson's Syndrome

You've Got to be Kidding Me!

- 27yowm presents with red, painful, blurry VA OS.
   Started 10 days ago after returning from a trip to Italy. Taking 500mg Naprosyn for HA.
- Health Unremarkable

• Vasx: OD 20/20-3

OS 20/25-3 with NI

• IOP: 9 / 10

• SLE:

- OD Mild limbal flush / 1+ Cells
- OS 2+ Inj / 2+ Cells

27

28

### What is Your Treatment?

- Prednisolone acetate 1% vs. difluprednate 0.05% vs. loteprednol etabonate .5%
- Homatropine 5% vs. Scopolamine 0.25% vs. Atropine 1%
- Would you consider lab testing?
- Would you prescribe an oral medication?


Case #3

- Acute, bilateral non-granulomatous, anterior uveitis OU
- Cause???
- Treatment
  - Difluprednate qid OD, q2h OS
  - Cyclopentolate 2% TID OU

29

### **Pulse Therapy**

- QID to Q 1 Hour for 7 to 10 Days
- Zero Tolerance for AC Cells
- Avoids Surface Toxicity
- · Quick & Dirty
- Hit It Hard and Fast: Aggressive



31 32

### Screening Tests for Syphilis

- Venereal Disease Research Lab (VDRL)
  - · VDRL may become non-reactive in latent syphilis or after successful treatment
  - False positives may occur in:
    - Pregnancy
    - · Infectious mononucleosis
  - · Systemic lupus erythematosis
- Rapid Plasma Reagin (RPR)
  - · Alternative to VDRL

### Fluorescent Treponemal Antibody Absorption (FTA-ABS)

- Detects specific antibodies against T pallidum
- Confirms diagnosis of syphilis
  - More specific than VDRL
  - · More sensitive in primary syphilis
- Test may remain positive for life
- · Reactive:
  - Primary syphilis 95%
  - Secondary 100%
  - Late latent 100%
  - Tertiary 96%
  - False positives may occur in pregnancy and SLE

33 34

### **Syphilis**

- STD caused by T pallidum / great imitator / any tissue and organ
- · Sexually active / multiple partners
- Systemic Sx Depends on stage primary painless ulcer / secondary skin rash palms, soles, trunk / tertiary neurosyphilis
- · All types of ocular inflammation
- Labs

35

- VDRL / RPR
- FTA ABS
- ESR elevated • Tx – penicillin therapy
- Good prognosis if treated early

### So He Has an Allergy to PCN?

- Augenbraun M, Workowski K. Ceftriaxone therapy for syphilis: report from the emerging infections network. Clin Infect Dis. 1999 Nov. 29(5):1337-8
  - Tetracycline, erythromycin, and ceftriaxone have shown antitreponemal activity in clinical trial

### Adoxa (Doxycycline)

- Inhibits bacterial protein synthesis
- Cannot be used for kids <8 and pregnancy/nursing Category D
- Anti-infective dose: 100 mg BID for 10 days
- Anti-inflammatory dose: 50 mg BID for one month then qd 1-3 months
- Side effects/Contraindications:
  - GI upset: caution patient to take this with food
  - Photosensitivity
  - Pseudotumor cerebri

### Zithromax (Azithromycin)

- Inhibit bacterial protein synthesis
- Z pak: 500 mg Day 1, 250 mg Day 2-5 or 1g dose
- Pregnancy Category B
- Side Effects/Contraindications:
  - Gl upset
  - Headache
  - Rash

38

40

- May worsen myasthenia gravis symptoms
- · Kidney or liver dysfunction
- Consider risk of fatal heart rhythms

37

### MGD: Azithromycin vs. Doxy

- Purpose: To assess the efficacy and safety of oral azithromycin compared with oral doxycycline in patients with meibomian gland dysfunction (MGD) who had failed to respond to prior conservative management.
- Conclusion: Although both oral azithromycin and doxycycline improved the symptoms of MGD, 5-day oral azithromycin is recommended for its better effect on improving the signs, better overall clinical response and shorter duration of treatment

### Ocular Uses for Antibiotics

· Bacterial keratitis

· Lyme disease

Canaliculitis

· Eyelid lacerations

Chalazion/Hordeolum

• Ocular surface disease

Chlamydia

 Orbital blow-out fracture

Dacryocystitis

Dacryoadenitis

· Preseptal cellulitis

### **Oral Antibiotics**

- Is an oral antibiotic truly needed?
- Coverage

39

- Check allergy information
- Consider generics
- Take full course of therapy

### **Blowout Fracture**

- Check VA
- · Base and medial walls of orbit are very thin
- · Does not need to be a major trauma
- Look for trapped EOMs
- Sunken eye
- · Infraorbital hypoesthesia
- Diplopia
- · Pain on eye movement
- Nausea

### Repair?

- Within 2 weeks
  - Symptomatic diplopia within 30º of primary gaze
  - Muscle entrapment (prevent ischemia and necrosis)
  - Fracture greater than 50% of orbit floor
  - · Displaced orbital rim fracture
  - > 2mm of enophthalmos
  - · Significant hypo-ophthalmos
- Monitor
  - Diplopia outside central 30º
  - · Modest isolated fractures
  - · Improvement over first 2 weeks

43

### Keflex (Cephalexin)

- First generation cephalosporin
- · Caution in those with PCN allergy
- Disrupts the synthesis of peptidoglycan in bacterial cell
- Bactericidal but less susceptible to penicillinase
- Pregnancy Category B
- 500 mg BID for one week
- 5-10% cross-sensitivity with PCN
- Side Effects/Contraindications:
  - · Renal dysfunction

45

### Orbital Trauma in Children

- Trap door orbital floor fractures are very common
  - · More elastic orbits
  - More common to get muscle entrapment
- Evaluation for repair typically in 5-7 days

- · GI disease

Abx Cross-sensitivity Reactions

- The overall cross-reactivity rate is approximately 1% when using first-generation cephalosporins or cephalosporins with similar R1 side chains
- For penicillin-allergic patients, the use of third- or fourth-generation cephalosporins or cephalosporins with dissimilar side chains than the offending penicillin carries a negligible risk of cross allergy
  - Omnicef
  - Rocephin

Campagna, J.D. et. Al. The use of cephalosporins in penicillin-allergic patients: a literature review. J Emerg Med. 2012

46

44

### Weekend Call

- 64 yowm c/o decreased VA OS, watery eye, no pain
- · Hit head on corner of the bed last night
- · Went to sleep hoping it gets better
- · Used ATs for relief
- Ocular Hx: Cataract surgery OU, PKP OS 2005

Levaquin (levofloxacin)

- Broad spectrum antibiotic
- · Can be used in patients with PCN allergy
- · Not to be used in children, pregnancy, nursing
- Dosage: 500 mg qd for one week
- Warnings:
  - Tendinitis and tendon rupture
  - · Increase risk of RD?
  - · Peripheral neuropathy

### Spider Bite

- 63YOWM Referred by PCP for sudden decrease VA OD and swelling of eyelids OD>OS for 1 week
  - Pressure from forehead to cheek
  - · Worse in evenings
  - Mild seasonal allergies
  - Some tearing and redness OD
- Bitten 3 weeks ago on top of the head while working in the yard which become swollen that evening
- Went to PCP and given oral ABX which finished yesterday

### Examination

Non-healing scab on R forehead

 Conjunctiva: 2+ injection OD
 Cornea: 2+SPK, 2+ MCE, 1+ KPs, No dendrites OD

• AC: 2+ Cells OD

• Lens: 2+ NS OD / 1+NS OS

• IOP: 31/13

49

50

### Diagnosis???

- Considerations
  - PCP told him he had an infection not shingles
  - Episode started 3 weeks prior
- Treatment
  - Valacyclovir 1000mg TID po
  - Difluprednate QID OD
  - Timolol 0.5% QAM OD
  - F/u 1 week

### Herpes Varicella-Zoster Virus

- Primary infections: Chicken pox
  - Remains latent in dorsal root or other sensory ganglia after primary infection
  - May lie dormant for years to decades
- Later infections: Shingles
  - Virus specific cell-mediated immune responses decline
  - Localized cutaneous rash erupting in a single dermatome
  - HZO accounts for 10-25% of all cases of shingles

51

52

### Herpes Zoster Ophthalmicus

- 90% of U.S. population infected with VZV by adolescence
- 100% of U.S. population by 60 years of age
- 1.5-3.4 cases per 1,000 individuals

http://emedicine.medscape.com/article/783223-overview#aw2aab6b4

### Herpes Zoster Ophthalmicus

- Conjunctivitis
- Scleritis
- Pseudodendrites
- Keratic precipitates
- Iritis
- Synechiae
- Neurotrophic keratitis
- Elevated IOP
- Potential vascular occlusion
- Nerve palsies
- Glaucoma (longer-term)





53

54

q

### **HZO:** Signs and Symptoms

- Prodromal phase: fatigue, malaise, low-grade fever
- Unilateral rash over the forehead, upper eyelid, and
  - 60% of patient have dermatomal pain prior to rash
  - Erythematous macules to papules to vesicles to pustules
  - Other symptoms: eye pain, conjunctivitis, tearing, decrease VA, eyelid rash
  - · Hutchinson's sign
- Post-herpetic neuralgia: >12 months for 50%

### HZO: Treatment

- Local wound care
- Analgesia
- Antivirals
  - Valtrex 1g TID
- Antibiotics??
- · Oral corticosteroids
- · Post-herpetic neuralgia
  - Tricyclic antidepressants
  - Topical capsaicin ung
  - Gabapentin

55

### Case Example

- Two week f/u Finished Zylet with No Improvement
- K Microcysts in affected area, (-) stain



- IOP 40 mmHg
- Referred for second opinion

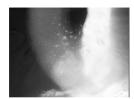
### Case Example

- No change in SLE
- IOP improved to 32 mm Hg
- Dx: HSV Iridocyclitis OD

58

56

- · Valacyclovir 500 mg tid
- Loteprednol x gid
- Timolol 0.5%l bid



### **Oral Antivirals**

- · Inhibit viral DNA polymerase without inhibiting normal cellular activity
- Works best if treatment initiated within 72 hours
- Pregnancy category B
- Caution in patients with renal disease

Antiviral Drug	HSV	HZO
Acyclovir	400 mg 5x/day for 1 week	800 mg 5x/day for 1 week
Valacyclovir	500 mg TID for 1 week	1000 mg TID for 1 week
Famciclovir	250 mg TID for 1 week	500 mg TID for 1 week

Vaccines for HZO – Shingrix (GSK)

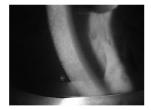
- Vaccine indicated for prevention of herpes zoster (shingles) in adults aged 50 years and older
- 2 IM doses (0.5 mL each) at 0 and 2 to 6 months
- Reduced risk of developing HZ from 85 - 97%
- Efficacy against PHN 85.5%

Data available from Shingrix PI

60

59

### Orals for Simplex???





61

### Herpetic Eye Disease Study II

- HSV Epithelial Keratitis Trial
  - No benefit from oral ACV with topical trifluridine in preventing the development of stromal keratitis / iritis
- Acyclovir Prevention Trial
  - Reduced by 41% the probability of recurrence
  - 50% reduction in the rate of return of the more severe form
- Ocular HSV Recurrence Factor Study
  - · No results available

63

# Eye Symptoms Are the Second Most Common Allergy Presentation Nose/Throat Eyes Skin Headache 6 out of 10 allergy patients suffer ocular allergy symptoms The 1999 Gallup Study of Allergies and Allergic Symptoms Affecting the Nose, Throat, Eyes, and Skin

65 66

### Herpetic Eye Disease Study I

- Herpes Stromal Keratitis, Not on Steroid Trial
  - Pred Phosphate faster resolution and fewer treatment failures
  - Delaying treatment did not affect outcome
- Herpes Stromal Keratitis, on Steroid Treatment
  - No apparent benefit in the addition of oral acyclovir to the treatment of topical corticosteroid and topical antiviral
- HSV Iridocyclitis, Receiving Topical Steroids
  - Trend in the results suggests benefit in adding oral acyclovir

62

### Herpes and Bell's Palsy

- HSV or HZV has been shown to cause Bell's Facial Nerve Palsy
- Main concern is dry eye secondary to poor lid function

64

### **Oral Antihistamines**

- Central acting antihistamines
  - Benadryl (diphenhydramine)
  - Chlortrimeton
- Peripherally acting antihistamines
  - Selective peripheral histamine H1 receptor blockade
  - Less CNS and anticholinergic effects
  - Less sedating but also less effective
  - · With / without a decongestant

### Common OTC Allergy Meds

- Inhibits action of histamine by blocking H1 receptors preventing symptoms of allergy
  - Cetirizine (Zyrtec) 5 or 10mg qd
  - Desloratadine (Clarinex) 5mg qd
  - Fexofenadine (Allegra) 60mg bid; 180mg qd
  - · Loratidine (Claritin) 10 mg qd
- Pregnancy category C
- Side Effects/Contraindications:
  - · Hypersensitivity reactions
  - Dry mouth
  - Headache
  - Nervousness

# Benadryl (diphenhydramine)

- Temporarily relieves these symptoms due to hay fever or other upper respiratory allergies
  - Runny nose
  - Sneezing
  - · Itchy, watery eyes
  - Itching of the nose or throat
- Pregnancy Category B
- 25-50 mg q6-8 hours
- Side effects
  - Blurred VA, Diplopia
  - CNS depression / somnolence

67

68

# What About Products with Pseudoephedrine?

Most Prescription Treatment Options Have a Limited Effect on the Inflammatory Cascade

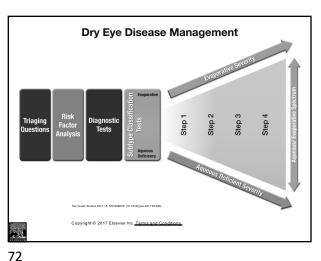
| Mast Cell | Membrane | Membrane | Mediators | Med

69

70

### Singulair (montelukast sodium)

- Leukotriene receptor antagonist
- Indications:
  - · Prophylaxis and chronic treatment for asthma
  - Acute prevention of exercise-induced brochoconstriction
  - Relief of symptoms of allergic rhinitis
- 10 mg tablet qd
- Side effects
  - Behavior or mood changes, URI, fever, headache, sore throat, cough, stomach pain, diarrhea, ear ache or ear infection, flu, runny nose, and sinus infection



### Oral Medications for Dry Eye

- Nutritional supplements
  - 1,000 mg BID of Omega-3 Fish Oil
- Lovaza (Rx fish oils)
  - · 4g per day po
  - Indicated as an adjunct to diet to reduce triglyceride levels in adult patients with severe hypertriglyceridemia
- Oral pilocarpine
  - Salagen\*: 5 mg qid for dry mouth
  - Evoxac\*: 30 mg tid for dry mouth

Fatty acid designation

Detary routres

Sunflower oil, sefficient oil, sefficient oil, segregation

Detary rythide

(detary energy)

Metabolism

Add first acid metabolism

Lindex acid (DCA)

Gamma lindex acid (DCA)

Determore gamma lindex acid (DCA)

Transaction oil format devery receipt (DA) of detary energy)

Add first acid metabolism

Lindex acid (DCA)

Transaction oil format devery receipt (DCA)

Sendone acid

Conservation of solider acid (DCA)

Transaction oil format devery receipt (DCA)

Transaction of solidex acid (DCA)

Transac

74

73

77

Long-term Treatment with Nutritional Supplements Containing Gamma Linolenic Acid and Omega 3 Fatty acids (simprove Moderate to Severe Keratoconjunctivities Sicce John Desperd, All. Vision Program Containing Gamma Linolenic Acid and Omega 3 Fatty acids (simprove Moderate to Severe Keratoconjunctivities Sicce John Desperd, All. Vision Program Containing Gamma Linolenic Acid and Omega 3 Fatty acids (simprove Moderate to Severe Keratoconjunctivities Sicce John Desperd, All. Vision Program Containing Gamma Linolenic Acid and Omega 4 Fatty Contai

Effect of Oral Re-Esterified Omega-3 Nutritional Supplementation on Dry-Eye Disease: Double-Masked Randomized Placebo-Controlled Study

- 105 patients with dry eye disease
  - Four capsules (2 gm) once a day containing 1680mg EPA and 560mg DHA (PRN Dry Eye Omega Benefits) for 3 months or four capsules of placebo.
  - All patients underwent a screening, baseline, 6 week and 12 weeks visit.
  - On each visit patients were tested for tear osmolarity, MMP-9, fluorescein corneal staining, Schirmer's testing, and OSDI. On the screening exam and week 12 evaluation patients had their omega index tested.
- This study demonstrated that oral consumption of reesterified omega-3 fatty acids (1680 mg EPA and 560 mg DHA once daily for 12 weeks) is an effective treatment of dry eye disease and results in a statistically significant improvement in tear osmolarity, OSDI, tear break up time and omega index levels.

onnenfeld ED, Holland, EJ, Bucci FA

76

78

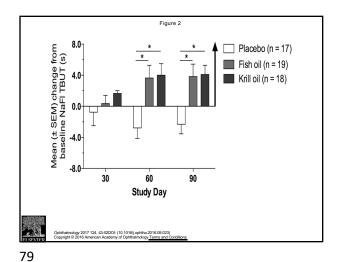
75



A Randomized, Double-Masked, Placebo-Controlled Clinical Trial of Two Forms of Omega-3 Supplements for Treating Dry Eye Disease

A Tear osmolarity

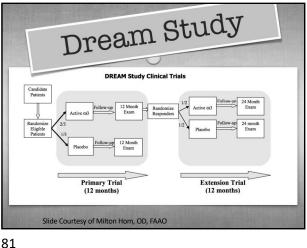
B OSD Placebo (n = 17)
Fish oil (n = 18)
Fis



Dream Study Multi-site 579 patients 2 years ω3 2000mg EPA, 1000mg DHA/ Placebo Slides Courtesy of Milton Hom, OD, FAAO

80

82



### Results

- No significant difference between fish / olive oil groups
- · However, both groups improved significantly in primary endpoint of symptoms (plus secondary endpoints of corneal / conj staining, TBUT)
- · Olive oil may not have been best choice for study
- There's been much confusion over findings

### What does this mean to clinicians?

- · We should all make effort to educate ourselves on research - headlines often get it wrong
- Fish oil may be beneficial, but may not be the only option we should consider
- Other omegas (e.g. GLA), and nutrients have clinical evidence in OSD, weren't examined in DREAM

Can daily supplementation with marine  $\omega$ -3 fatty acids prevent the development of dry eye disease (DED)?

- Findings In this randomized clinical trial of 23,523 US adults who at study entry were free of a previous diagnosis of DED and were not experiencing severe dry eye symptoms, daily supplementation with 1 g of marine  $\omega$ -3 fatty acids for a median (range) 5.3 (3.8-6.1) years had no significant effect on the incidence of diagnosed DED or reported DED symptoms.
- · Meaning The results do not support recommending marine  $\omega$ -3 fatty acid supplementation to reduce the incidence of DED.

### Case #5

- 38 year old, African American, Female presents with red, painful, and photophobic OS
- Started 3 weeks ago / similar episode 10 years ago
- Tried dexamethasone 0.1% but no relief
- BCVA OD 20/25 OS 20/20
- IOP: 17 mmHg

85

### When Should Lab Tests Be Ordered?

- Bilateral cases
- Hyperacute cases
- Atypical age group
- · Worsens with tapering
- Recurrent uveitis
- VA worsens
- Scleritis
- Immunosuppressed
- Recalcitrant cases

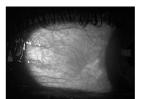
87

### Advil (Ibuprofen)

- Analgesic, antipyretic, anti-inflammatory properties
- · Suppresses inflammatory cascade by inhibiting COX pathway
- Pregnancy Category
  - C Prior to 30 weeks gestation
  - D After 30 weeks gestation
- OTC 200 mg tablets/capsules
- Analgesic dosage 1,200 mg / day
- Anti-inflammatory dosage 3,200 mg / day
- Generics available

### Differentials

- Conjunctivitis
- Episcleritis
- Scleritis
- Uveitis



86

### Treatment for Scleritis

- NSAIDS
- Systemic steroids
- Immunosuppressive therapy
- Topical steroids???

88

### Oral Anti-inflammatory Indications

- Allergic reaction
- Uveitis
- Scleritis
- AION
- Optic neuritis
- Orbital pseudotumor
- Herpes zoster
- Contact dermatitis
- Episcleritis

### 82 yowf Sudden Loss of VA OD

- · Ocular history:
  - · Primary open angle glaucoma OU
  - Epithelial basement membrane dystrophy
  - Pseudophakia OU
  - Early Dry ARMD OU
- · Medical history:
  - Arthritis
  - Hypertension
  - · High Cholesterol
  - Peripheral Neuropathy
  - Restless leg Syndrome

• OD: constricted inferior

· OS: Full to finger counting

• GERD

- Ocular Medication
  - Combigan BID OS
  - Travatan Z QHS OU
- Systemic Medication
  - · Crestor 5mg
  - Amlodipine-Benazepril 5/10mg
  - Pramipexole 0.125mg
  - Tramadol HCL
  - Nexium 40mg
  - · Lidoderm patch
  - Gabapentin 300mg
  - Celebrex 200mg
  - · Iron supplement
  - Krill oil supplement

91

• CVF

### Case Example

- VAcc:
  - OD: LP

  - OS: 20/50 +2
- Pupils
  - OD: 1+ APD
  - OS: round and reactive
- IOP: 18mmHg/18mmHg by Goldmann
- EOM
  - Full OU

### **PW-GCA**

92

- Assessment
  - Ischemic Optic Neuropathy OD
    - Pt denied any jaw pain, headaches, shoulder or hip pain, change in weight and malaise
- - · Labs ordered: ESR, CRP, CBC w/diff
  - Medication: Prednisone 20mg 3 PO
  - Meds are not to be started before having blood drawn
  - Follow up in 1 week pending lab results

93 94

### PW - GCA

- Lab Results:
  - ESR: 95 (High)
  - CRP: 7.09 (High)
  - Platelet: 465 (High)
- Temporal artery biopsy scheduled in 2 weeks

PW-GCA

- Temporal Artery Biopsy Result
  - Active arteritis with rare giant cells, consistent with temporal arteritis
  - · Mild arteriosclerosis
  - Disruption and focal loss of internal elastic lamina
- Informed the patient that her PCP will monitor her labs from now on and adjust her oral prednisone dose accordingly. She is to continue on the 60mg/day dosing for right now until he instructs her otherwise
- Follow up in 1 month

### Prednisone

- Suppresses inflammatory cascade and immune response
- Optic neuritis
  - Methylprednisolone 1g/day i.v. for 3 days
  - 60-100mg qd p.o. for 11 days
  - Only after initial IV steroid treatment per ONTT to decrease risk of recurrence
- AION: 60-100mg qd
- Scleritis/Uveitis
  - Not responding to topical treatment
  - 40-80 mg as an initial dose with taper

### Prednisone

- Side Effects/Contraindications:
  - Increased IOP
  - · Cataract formation
  - Fluid retention (moon face, buffalo hump)
  - Increase blood sugar levels in diabetics
  - · Gastric ulcers
  - Not to be used if pregnant
  - Mood changes
- Advantages:
  - · Widely available
  - Inexpensive

97

98

### Oral Corticosteroid Considerations

- · Accurate diagnosis is essential
- Indicated for acute inflammatory eye, orbital and eyelid conditions
- Pregnancy category C
- Dosepaks available
  - 24 mg, 30 mg, 60 mg with taper
- Best taken with meals
- Short term rarely has ocular side effects

### Ranitidine

- Histamine-2 blockers
- Works by reducing the amount of acid your stomach produces
- 150 mg BID po
- · Generally well tolerated
- HA
- FDA Recalled

99

100

### **Oral Analgesics**

- Hydrocodone/acetaminophen is the most frequently prescribed oral medication in the U.S.
- Indicated for:
  - Corneal abrasions
  - · Recurrent corneal erosions
  - Severe keratitis
  - Severe iritis
  - · Refractive surgery

Ecotrin (Aspirin)

- Pain, inflammation, fever, anti-platelet
- Pregnancy Category D
- OTC 325-650mg every 4-6 hours
- Avoid aspirin 1-2 weeks prior to surgery
- Consider in patients with CRVO, retinal emboli
- Side effects
  - Hypersensitivity
  - Rhinitis
  - · Bleeding disorders
  - Reye's syndrome
  - Pregnancy

101

# Extra Strength Tylenol (Acetaminophen)

- · Analgesics and antipyretic
- Indications:
  - Pain relief associated with corneal abrasions, chemical burns, headaches associated with eye pain, scleritis
- Pregnancy Category B
- Side Effects/Contraindications:
  - Rash, Hives
  - · Itching
  - Difficulty swallowing/breathing
  - · Overdose may damage liver
  - · Do not take with alcohol

### Oral Narcotic Analgesics

- Centrally acting opioid receptor blockers
- Safe and effective for acute, short-term pain
- Clinically used in combination with acetaminophen
- Generally prescribed as one tablet po q4-6hours prn
- Onset 20 minutes, peak 1 hour, duration 4-6 hours

103

### Vicodin

### (hydrocodone/acetaminophen)

- Dosage:
  - Vicodin contains 5mg hydrocodone with 300 mg APAP
  - Vicodin ES contains 7.5mg hydrocodone with 300 mg APAP
  - Vicoprofen contains 7.5mg hydrocodone with 200 mg ibuprofen
  - Pregnancy Category C
- 1 tablet po q4-6 hours
- · Indicate how many in writing
- · Generics available

### Controlled Drug Act

104

- Schedule I drugs with a high abuse risk. These drugs have NO safe, accepted medical use in the United States. Some examples are heroin, marijuana, LSD, PCP, and crack cocaine.
- Schedule II drugs with a high abuse risk, but also have safe and accepted medical uses in the United States. These drugs can cause severe psychological or physical dependence. Schedule II drugs include certain narcotic, stimulant, and depressant drugs.
- Schedule III, IV, V drugs with an abuse risk less than Schedule II. These drugs also have safe and accepted medical uses in the United States. Schedule III, IV, or V drugs include those containing smaller amounts of certain narcotic and non-narcotic drugs, anti-anxiety drugs, tranquilizers, sedatives, stimulants, and non-narcotic analgesics.

Accessed from http://www.deadiversion.usdoi.gov/schedules/index.html on 8/20/11

105 106

### Ultram (tramadol hydrochloride)

- Moderate to severe pain
- Non-narcotic opioid receptor agonist
- Pregnancy Category C
- 50-100mg q4-6 hours
- Side effects
  - Hallucinations
  - FeverNausea and vomiting
  - SeizureSkin rash
  - · Shallow breathing, weak pulse

### Side Effects of Pain Meds

- Constipation
- Nausea and vomiting
- Sedation
- Dizziness
- Itching
- · Respiratory depression
- Addiction

### Phenergan

- Used to treat allergy symptoms
- Prevents motion sickness
- Treats nausea and vomiting or pain after surgery
- · Sedative or sleep aid
- 25 mg QID po

### Angle Closure Glaucoma

- Fewer than 10% of US glaucoma cases
- Anatomically narrow angle
- Sex
  - 3 X higher in caucasian women
  - In blacks, men + women equally affected
- Incidence increases with age

109 110

### **ACG Treatment Options**

- Surgical Care
  - Laser iridotomy
  - · Laser gonioplasty
- Medication
  - Alpha-adrenergic agonist
  - Beta-blockers
  - Miotic agents
  - Prostaglandins
  - Carbonic anhydrase inhibitors

### Diamox (Acetazolamide)

- Carbonic Anhydrase Inhibitor
- Diuretic, interfering with conversion of bicarbonate and reducing aqueous formation
- Contraindicated in renal, hepatic, and respiratory disease
- Pregnancy Category C
- Decreases IOP by 40-60%
- 125 mg, 250 mg, 500 mg sequels

111 112

### Diamox (Acetazolamide)

- Angle closure
  - 250mg X 2 plus topical glaucoma meds
  - Urgent LPI
- Chronic open angle glaucoma
  - Diamox sequels 500mg BID
- Pseudotumor cerebri
  - Must have labs performed prior to treatment
  - MRI
  - Spinal tap
  - Diamox Sequels 500 mg BID

### Diamox (Acetazolamide)

- Side Effects/Contraindicatons:
  - · Not for those with sulfa allergy
  - Kidney dysfunction
  - Metallic taste
  - Tingling and burning in hands/feet
  - Aplastic anemia
  - Diabetics susceptible to ketoacidosis

### Ocular Side Effects of Systemic Medications

115

# 10 Most Commonly Prescribed Drugs

- Hydrocodone (combined with acetaminophen)
- 2) Generic Zocor (simvastatin), a cholesterol-lowering statin drug
- 3) Lisinopril (brand names include Prinivil and Zestril), a blood pressure drug
- 4) Generic Synthroid (levothyroxine sodium), synthetic thyroid hormone
- 5) Generic Norvasc (amlodipine besylate), an angina/blood pressure drug
- 6) Generic Prilosec (omeprazole), an antacid drug
- 7) Azithromycin (brand names include Z-Pak and Zithromax), an
- 8) Amoxicillin (various brand names), an antibiotic
- Generic Glucophage (metformin), a diabetes drug
- 10) Hydrochlorothiazide (various brand names), a water pill used to lower blood pressure

http://www.webmd.com/news/20110420/the-10-most-prescribed-drugs

116

Drug	Use	Ocular Effect
Alendronate	Osteoporosis	Episcleritis/scleritis/uveitis
Amiodorone	Ventricular arrhythmia	Optic Neuropahty
Antihistamines	Allergies	Decreased tear secretion
Chloroquine	Arthritis / Lupus	Bull's Eye Maculopathy
Contraceptives	You know	Decrease lacrimation
Corticosteroids	Anti-inflammatory	Increased IOP / PSC
Coumadin	Anticoagulant	Retinal Heme / SCH
Digoxin	Congestive Heart Failure	Yellow vision
Isotrentinoin	Recalcitrant acne	Dry eye / MGD
Gold Salts	Arthritis	Deposits on K / Lens
Sildenafil citrate	ED	NAION
Tamoxifen	Anti-cancer	Crystalline retinopathy
Tamsulosin	ВРН	IFIS
Tetracycline	Antibacterial	Pseudotumor
Thioridazine	Anti-psychotic	Pigmentary retinopathy
Thorazine	Anti-psychotic	Stellate ASC
Topiramate	Migraines	Acute myopica / ACG

### Sudden Decrease in VA

• 24 YOWF, decrease VA 5 minutes ago, OD temp VF

Bitten by a spider 3 days prior
Ohx: LASIK 3 months prior

Mhx: UnremarkableShx: PT smoker

• VA ODsc: 20/25 OSsc: 20/20

• (-) APD • GAT: 7/10

118

117

Baseline VF 06/01/11

The state of the stat

OD Visual Field

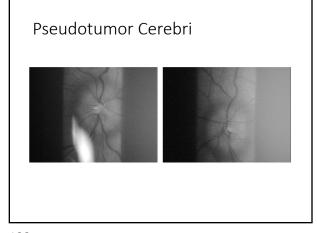
06/03/11 0D

06/08/11 0D

119 120

### Oral Contraceptives

- · You know what it's for
- Ocular Side Effects
  - · Optic neuritis
  - Pseudotumor
  - · Dry eye
- · Increase risk with smoking
  - · Heart attack
  - Blood clots
  - Stroke
  - HTN
  - Migraines



121 122

### What Medications Exacerbate Dry Eyes?

- Anti-hypertensive agents
- Antihistamine / Decongestants
- Hormonal Replacement Therapy
- Antidepressants
- Pain Relievers
- GI medications
- Chemotherapy
- Antipsychotics

g E. Which oral meds cause dry eye? Review of Cornea & Contact Lenses. July 2011

### Plaquenil (hydroxychloroquine sulfate)

- Indicated for the treatment of discoid and systemic lupus erythematosus, rheumatoid arthritis, and malaria
- Dosage: 200mg to 400mg per day
- · Primary risk factors
  - Duration > 5 years
  - Cumulative dose >1000g

  - Systemic High BMI, liver, kidney dysfunction
  - Ocular retina or macular changes

123 124



American Academy of Ophthalmology Statement

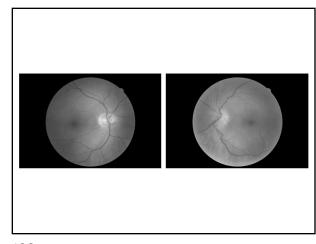
**Recommendations on Screening for** Chloroquine and Hydroxychloroquine Retinopathy (2016 Revision)

Michael F. Marmor, MD, <sup>†</sup> Ulrich Kellner, MD, <sup>†</sup> Timoshy Y.Y. Lai, MD, FRCOphth, <sup>†</sup> Ronald B. Melles, MD, <sup>‡</sup> William F. Micler, MD, <sup>‡</sup> for the American Academy of Ophthalmology

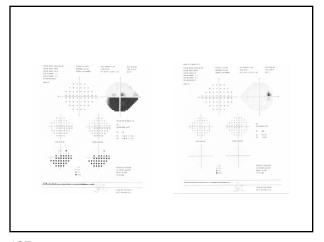
Institution.

Traidiffy: Retinopathy is not reversible, and there is no present therapy, Recognition at an early stage before any RPE loss is important to prevent central visual loss. However, questionable test results should be repeated visited with additional procedures to seed unnecessary consistent of visualize medication.

In proper documents are the procedure of the proper documents and the importance of regular annual screening. Ophthalmology 2016;x1−9 © 2016 by the American Academy of Ophthalmology.



125 126



### Viagra (sildenafil citrate)

- Selective inhibitor of phosphodiesterase type 5
- Impairment of color discrimination (B/G)
- Non-arteritic ischemic optic neuropathy

127 128

### Can Anything be Done?

- Hayreh SS, Zimmerman MB. Non-arteritic anterior ischemic optic neuropathy: Role of systemic corticosteroid therapy. Graefes Archives of Clinical Exp Ophthalmology 2008; 246:1029-1046.
- Initial VA 20/70 or worse, treated within 2 weeks of onset of symptoms
  - Visual outcome at 6 mo
    - Treated eyes 70% improved
    - Untreated eyes 41%.
  - Visual Fields
    - Treated 40.1% improvement
    - Untreated 24.5% improvement

### Flomax (tamsulosin)

- Indication for the treatment of benign prostatic hyperplasia
- Alpha-1 blocker
- Intraoperative floppy iris syndrome
- Importance to communicate prior to cataract surgery



129 130

### Cordarone (amiodorone)

- Indicated for the treatment of life-threatening recurrent ventricular arrhythmia
- Side Effects
  - Halos
  - Photosensitivity
  - Optic neuropathy
  - Optic neuritis
  - · Disc swelling



### Differentials for Vortex Keratopathy

- Drug induced
  - Amiodorone
  - Chloroquine
  - Tamoxifen
  - Ibuprofen
- Indomethacin
- Stem cell deficiency
- Fabry's disease

131 132

### Fabry Disease

- X-linked disorder due to a deficiency of alphagalactosidase resulting in the buildup of globotriaosylceramide
- Signs and symptoms include:
  - · Severe pain in the extremities
  - Exercise intolerance
  - · Renal involvement
  - Skin lesions angiokeratoma corporis discusum consists of clusters of superficial cutaneous dark-red angiokeratomas
  - Tortuosity of conjunctival and retinal vessels

### Topamax (topiramate)

- Indicated for the prophylaxis of migraine headaches
- Choroidal effusions
- · Acute myopia
- Acute angle closure
- Treatment cessation of drug, cycloplegics, and topical hypotensives

133 134

### Nolvadex (tamoxifen)

- Anti-estrogen used as adjunctive therapy for the treatment or prophylactics of breast cancer
- Maculopathy with crystalline deposits and macula edema

Home Remedies, Herbal
Supplements and Whatever
MOM Told Me to Take

135 136

### My Top 10 Oral Meds

- Preseptal Cellulitis Keflex 500mg BID
- MGD Azithromycin as directed
- HSV/HZO Valacyclovir 500/1000mg TID
- Allergies Singulair 50mg QD
- DED Hydroeye
- Pain Ibuprofen 400mg TID
- Pain Vicodin 5mg hydrocodone/ 300 mg APAP q4-6hrs
- Glaucoma Diamox 500mg BID
- AMD Macula Protect Complete / AREDS 2
- Inflammation Prednisone / Dosage varies

### Conclusions

- Many prescription options available to treat a variety of ocular condition
- Consider patient age, history, drug interactions, compliance, cost
- · Important to treat and monitor
- Practice to the fullest extent of our education!

## THANK YOU

wwhitley@cvphealth.com